
# Arch 5.10 System



### Components







Arch5 Front Leg



Arch5 Base beam



Arch5 Base beam connector



Rubber Pad



Ballast Support Aluminium Angle



Mid/End Clamp

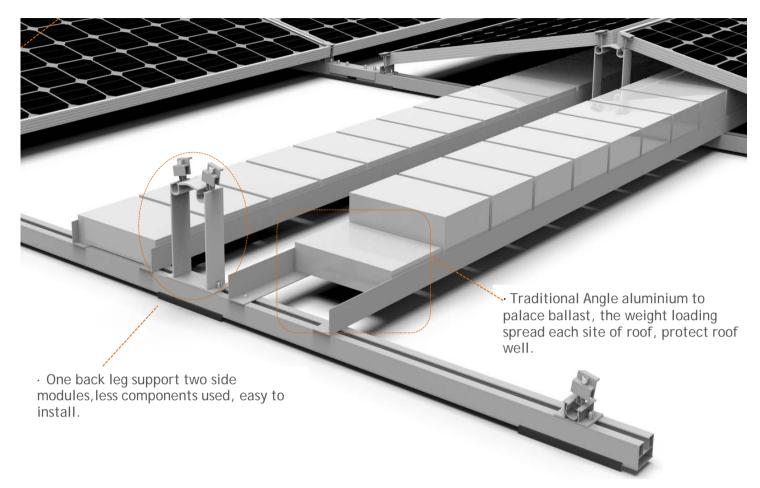
### Advantage

- East to west installation
- Easy and quick to install
- Traditional Angle aluminium to palace ballast, weight loading spread each site of roof, protect roof well.
- Strong force loading to load big modules
- Universal mid and end clamp for 30 to 40 mm thickness modules

# Arch 5.10 System




## **Unique Feature**



#### **Technical Data**

Product name	Arch 5.10 Mount System
Application	Flat TPO/PVC roof
Inclination	10 deg or customized
Material	Aluminum 6005 T5
Finish	Anodized clear, average 12um
PV module	Framed
Module size	Big modules
Module orientation	landscape
Module direction	West to East

# Arch 5.20 System



### Components







Arch5 Front Leg





Arch5 Base beam Arch5 Base beam connector



Rubber Pad



Ballast Tray



Mid/End Clamp

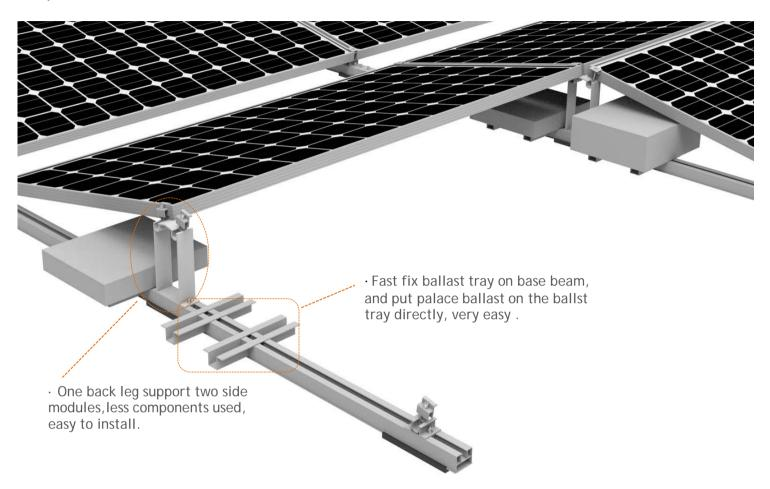
### Advantage

- East to west installation
- Easy and quick to install
- Fast fix ballast tray on base beam, and very easy to palace ballast on the ballst tray
- Strong force loading to load big modules
- Universal mid and end clamp for 30 to 40 mm thickness modules

# Arch 5.20 System



### **Unique Feature**



#### **Technical Data**

Product name	Arch 5.20 Mount System
Application	Flat TPO/PVC roof
Inclination	10 deg or customized
Material	Aluminum 6005 T5
Finish	Anodized clear, average 12um
PV module	Framed
Module size	Big modules
Module orientation	landscape
Module direction	West to East

# Arch 5.30 System



### Components



Arch5 Back Leg



Arch5 Front Leg



Arch5 Base beam



Arch5 Base beam connector



Rubber Pad



Anchor with Rail



Mid/End Clamp

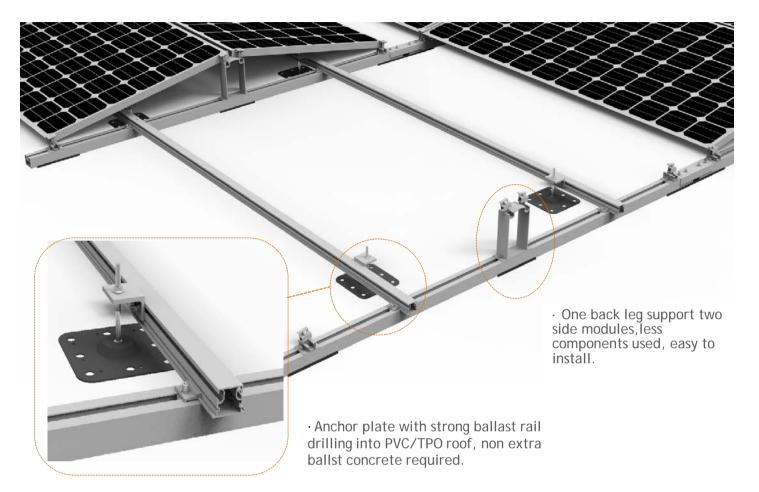
### Advantage

- East to west installation
- Easy and quick to install
- Non ballast required, decline the roof weight loading issue
- Strong force loading to load big modules
- Universal mid and end clamp for 30 to 40 mm thickness modules

# Arch 5.30 System



## **Unique Feature**



### **Technical Data**

Product name	Arch 5.30 Mount System
Application	Flat TPO/PVC roof
Inclination	10 deg or customized
Material	Aluminum 6005 T5
Finish	Anodized clear, average 12um
PV module	Framed
Module size	Big modules
Module orientation	landscape
Module direction	West to East